TAMPA, FL 33634
Condos - Townhomes



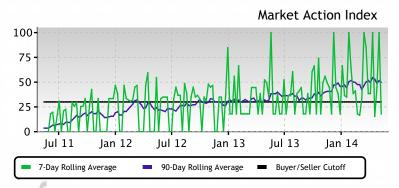
## This Week

The median list price in TAMPA, FL 33634 this week is \$75,000.

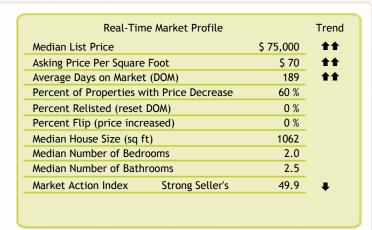
The Market Action index has been trending down lately, while days-on-market is climbing, providing mostly bearish signs for the market.

# Supply and Demand

• Market appears to have begun to cool. As we're still notably in the Seller's zone, prices have not yet adjusted. If the market continues to cool, then expect prices to follow lower. It may take a few more weeks of slack demand for prices to reflect and begin to fall. Expect this condition if the index falls to the Buyer's zone.



The Market Action Index answers the question "How's the Market?" by measuring the current rate of sale versus the amount of the inventory. Index above 30 implies Seller's Market conditions. Below 30, conditions favor the buyer.



Slight upward trend

# Price

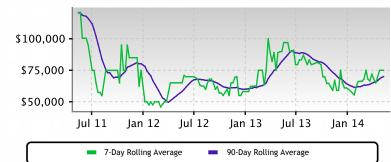
♠ No change

 In this zip code this week saw relatively little price change from last week. However, we continue to demonstrate a nice up trend in general over the last several weeks.

★★ Strong upward trend ↓↓ Strong downward trend

Slight downward trend

#### Price Trends



## **Quartiles**

	Quartile	Median Price	Square Feet	Beds	Characteristics per Quartile  Baths Age Inventory New Absorbed DON					Investigate the market in quartiles - where each quartile is 25% of homes ordered by price.	
	Top/First	\$ 87,500	1248	2.0	2.5	33	1	0	0	119	Most expensive 25% of properties
-	per/Second	\$ 80,000	1471	3.0	2.5	19	1	0	0	112	Upper-middle 25% of properties
	_ower/Third	\$ 75,000	1024	2.0	2.5	30	1	0	0	560	Lower-middle 25% of properties
Bot	tom/Fourth	\$ 57,400	1030	2.0	1.2	35	2	0	0	77	Least expensive 25% of properties